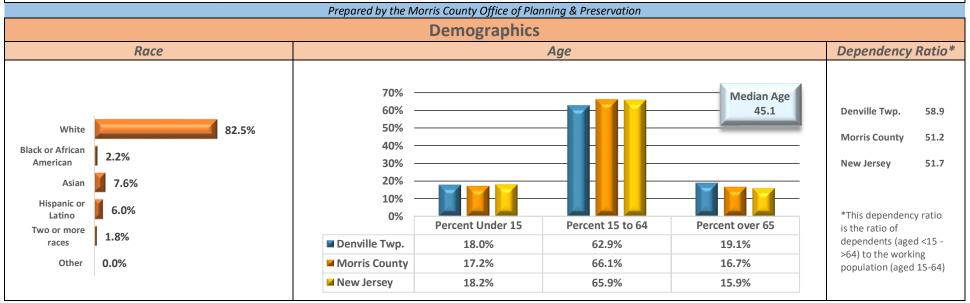


### Denville Township Morris County, NJ

Year Incorporated: 1913
Form of Government: Faulkner Plan F
Mayor and Council

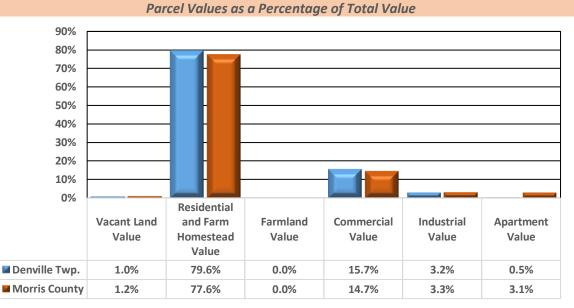
2019 Estimated Population: 16,446 Population Change 2010-2019: -1.1%


2019 Population Density: 1,386 (per square mile of land area)

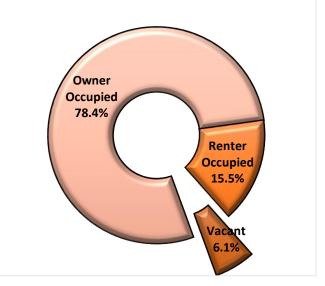


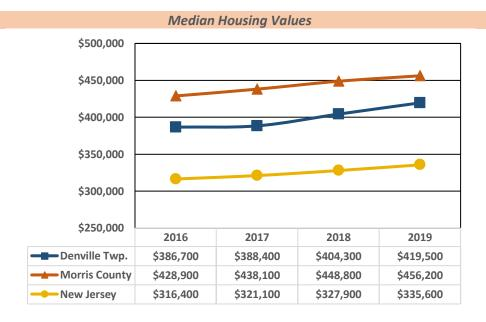
Source: Race, Demographics, Dependency Ratio - U.S Census ACS 5-Year Estimate (2015-2019) (Percentages may not add to 100% due to rounding)

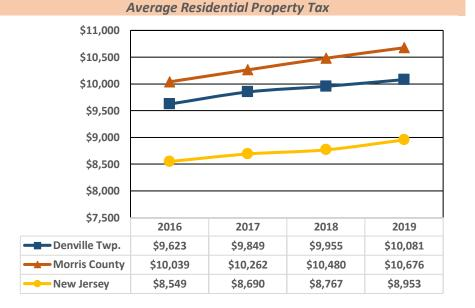
### Land Use and Housing



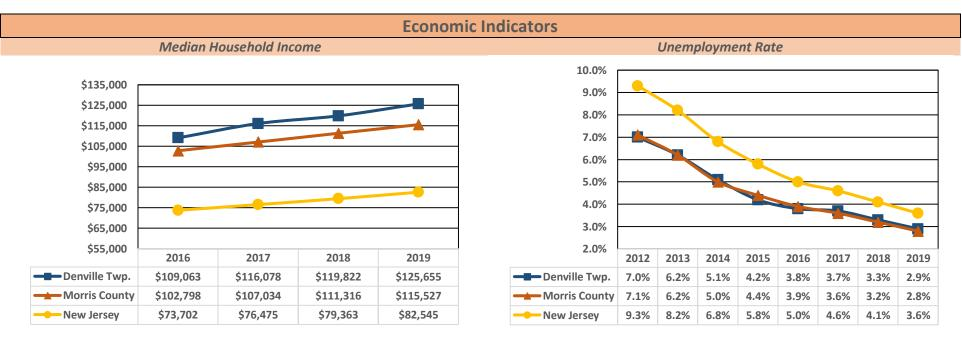








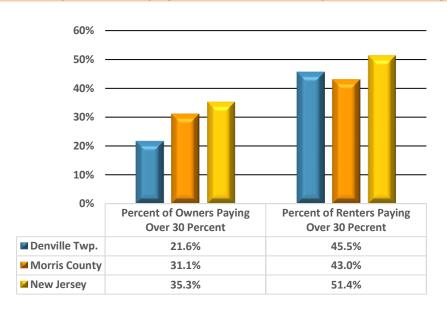
Source: Median Housing Values - U.S Census ACS 5-Year Estimates periods (2012-2016) to (2015-2019) / Source: Average Residential Property Tax - NJ Department of Community Affairs Property Tax Tables 2016 - 2019

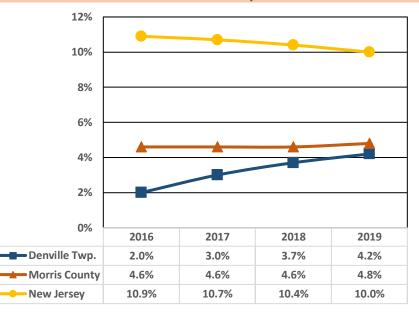


Source: Median Household Income - U.S Census ACS 5-Year Estimates periods (2012-2016) to (2015-2019) / Source: Unemployment - NJ Department of Labor and Workforce Development

#### Percent of Residents Paying More Than 30 Percent of Income on Housing

#### Percent Below Poverty Level

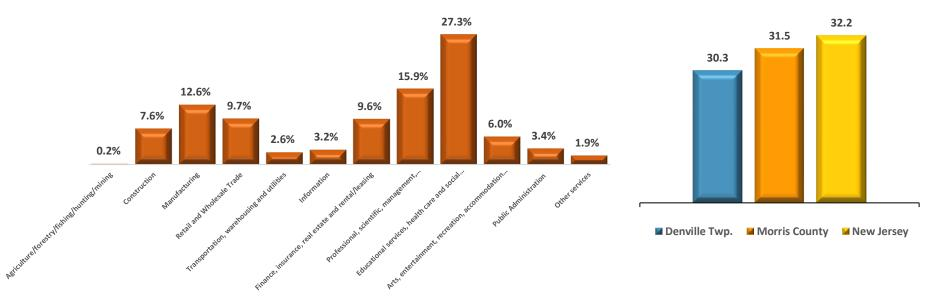




Source: Percent of Income Paid on Housing and Percent Below Poverty Level - U.S. Census ACS 5- Year Estimates (2015-2019)

#### Resident Workforce Employed by Sector

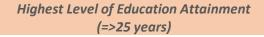
#### **Mean Travel Time to Work (minutes)**

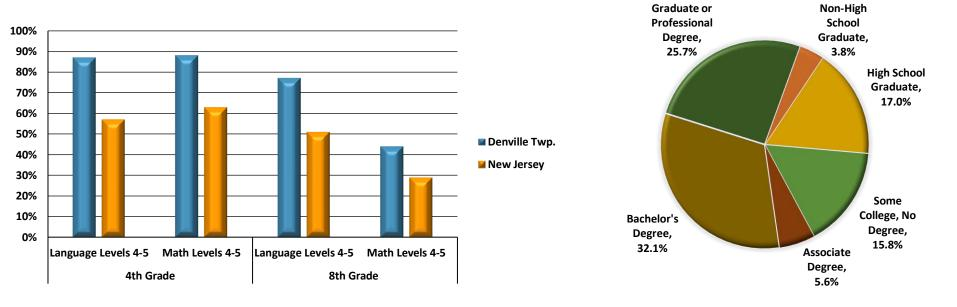


Source: Workforce and Travel Time data - US Census ACS 5-Year Estimates (2015-2019). Workforce indicates sectors in which residents work, not percentage of jobs in the municipality. (Percentages may not add to 100% due to rounding)

# PARCC 4th and 8th Grade: Percentage of Students Meeting (Level 4) and

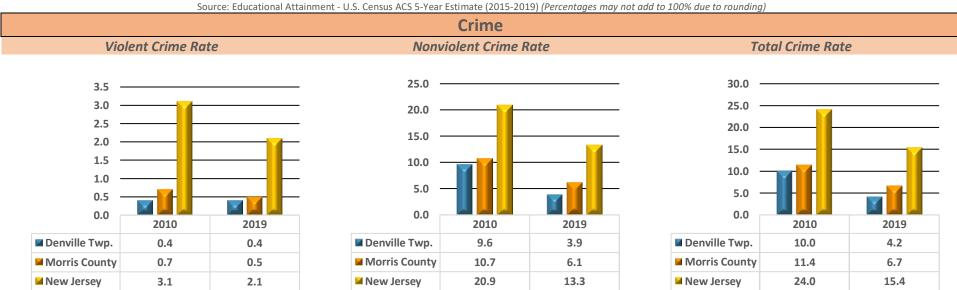
# **Exceeding (Level 5) Expectations**





**Education** 

Source: PARCC (Partnership for Assessment of Readiness for College and Careers) - NJ Department of Education NJ School Performance Reports 2018-2019 Source: Educational Attainment - U.S. Census ACS 5-Year Estimate (2015-2019) (Percentages may not add to 100% due to rounding)



Source: NJ State Police Uniform Crime Reporting Unit: Crime in NJ 2010, 2019 - Crime Rate per 1,000 persons (Total Crime Rate may not equal the sum of Violent and Nonviolent totals due to rounding)